



Investor Presentation March 2012

NEXT GENERATION NUTRITION

DISCLAIMER



The release, publication or distribution of this presentation in certain jurisdictions may be restricted by law and therefore persons in such jurisdictions into which this presentation is released, published or distributed should inform themselves about and observe such restrictions.

This presentation does not constitute, or form part of, an offer to sell or the solicitation of an offer to subscribe for or buy any securities, nor the solicitation of any vote or approval in any jurisdiction, nor shall there be any sale, issue or transfer of the securities referred to in this presentation in any jurisdiction in contravention of applicable law.

Persons needing advice should consult their stockbroker, bank manager, solicitor, accountant or other independent financial advisor. Certain statements made in this presentation are forward-looking statements. These forward-looking statements are not historical facts but rather are based on Clover Corporation's current expectations, estimates and projections about the industry in which Clover Corporation operates, and its beliefs and assumptions. Words such as "anticipates," "expects," "intends," "plans," "believes," "seeks," "estimates," and similar expressions are intended to identify forward-looking statements.

These statements are not guarantees of future performance and are subject to known and unknown risks, uncertainties and other factors, some of which are beyond the control of Clover Corporation, are difficult to predict and could cause actual results to differ materially from those expressed or forecasted in the forward-looking statements. Clover Corporation cautions shareholders and prospective shareholders not to place undue reliance on these forward-looking statements, which reflect the view of Clover Corporation only as of the date of this presentation. The forward-looking statements made in this presentation relate only to events as of the date on which the statements are made. Clover Corporation will not undertake any obligation to release publicly any revisions or updates to these forward-looking statements to reflect events, circumstances or unanticipated events occurring after the date of this presentation except as required by law or by any appropriate regulatory authority.



MANAGING FOR GROWTH

- Who is Clover
- What happened in the past year
- Clover's competitive position and challenges
- Clover's strategy for the current year
- The year so far



STRATEGIC VISION

Clover Corporation seeks to:

- Identify, develop and commercialise speciality functional and nutritional ingredients in the growing "nutraceutical" market
- Develop and commercialise leading edge proprietary and patented delivery technology including encapsulation
- Work with innovative and multinational industry partners to leverage core technical and manufacturing strengths to innovate and launch new products and expand in core markets
- While retaining a conservative financial base, deliver growth on earnings and dividends



COMPANY DESCRIPTION

- Focus on two business units:
 - Clover Corporation focuses on innovation & obtaining the optimal return from proprietary technology
 - Nu-Mega Ingredients commercialises proprietary ingredient delivery and encapsulation technology in targeted value added markets
- Work with customers to identify, design, develop, test & launch new products
- Generate sales directly and through specialist distribution partners
- Maintain strong links with technical & academic agencies including CSIRO
- Employ 33 staff, including 4 PhD's, with offices in Sydney, Melbourne,
 Brisbane and UK

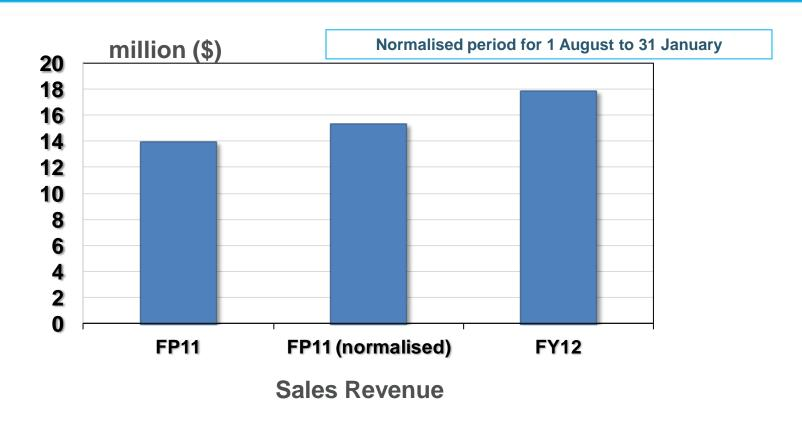


TRADING UPDATE & OUTLOOK FP2012

- 27% increase in sales revenue for the first half FY2012
 - Increased sales in infant formula applications.
 - Featuring Asia & Oceania.
 - Market is competitive for Clover and its customers
- Continued expansion in growing markets such as China
- 3-year agreement supply with multi-national infant formula manufacturer
- Customer evaluation of new products are underway
- Expansion of innovation program with CSIRO Australian Growth Partnership program (\$1.2 million over 3 years)
- Upgrade of the Altona manufacturing facility (\$1.5 million).
- Generating positive cash flow
- Positive outlook for the second half of FY2012

SALES REVENUE +27.8% IN THE FIRST HALF FY2012





^{*} Normalised results are non-statutory measures and represent results from continuing operations. Expenses totalling \$970,000 in respect of the joint venture, Future Food Ingredients Pty. Limited have been excluded from the normalised results.

CLOVER HALF YEAR RESULTS ended 31 January 2012



	4D Reported 31 Jan 2012	4D Normalised* 31 Jan 2012	4D Reported 31 Dec 2010	PCP 1 Aug'10 – 31 Jan '11
Revenue	\$17.93 million	\$17.93 million	\$14.03 million	\$15.395 million
Profit before tax	\$2.80 million	\$3.77 million	\$2.68 million	\$3.29 million
Depreciation/Amort Interest	(\$0.257 million) \$0.154 million	(\$0.257 million) \$0.154 million	(\$0.121 million) \$0.300 million	(\$0.117 million) \$0.276 million
EBITDA	\$2.90 million	\$3.87 million	\$2.50 million	\$3.13 million
EBIT	\$2.64 million	\$3.61 million	\$2.38 million	\$3.01 million
Tax	(\$1.10 million)	(\$1.10 million)	(\$0.73 million)	(\$0.99 million)
NPAT	\$1.70 million	\$2.67 million	\$1.95 million	\$2.30 million
EPS	1.03	1.62	1.18	1.39
ROE (annualised)	12.4%	19.5%	13.9%	17.4%

^{*} Normalised results are non-statutory measures and represent results from continuing operations. Expenses totalling \$970,000 in respect of the joint venture, Future Food Ingredients Pty. Limited, have been excluded from the normalised results.

KEY COMPANY DEVELOPMENTS







- 1988 Private Co.
- 1999 ASX listed
- JV with Heinz for tuna oil processing
- Research in encapsulation



2002-2007

- Clover Corp JV with Food Spectrum = Nu-Mega Ingredients
- Uses encapsulated tuna oil in foods & infant formula
- Focus on Asian and European markets
- 2004 Clover Corp JV to form FFI for proprietary soy ingredients

2007-2011

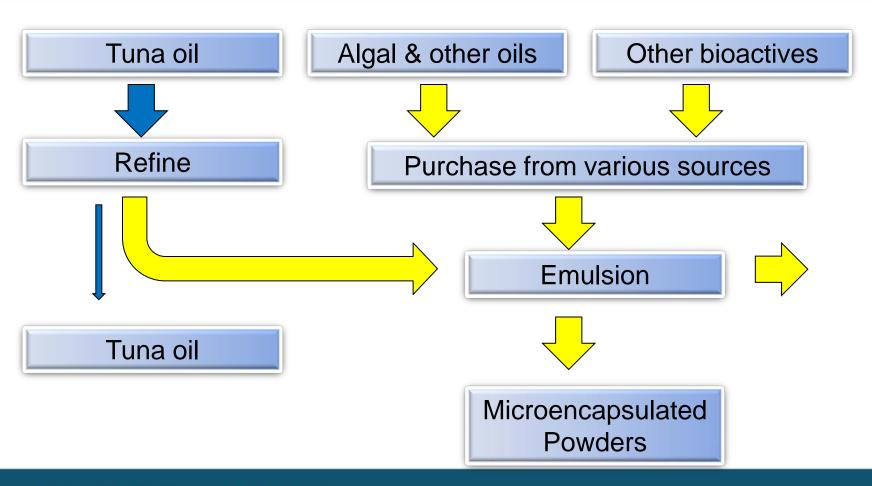
- Nu-Mega Ingredients 100% subsidiary of Clover Corporation
- 2008 New Innovation & Sales facility in Brisbane
- Development of the innovations program
- Multi-year supply contracts with infant formula companies
- 2009 Frost & Sullivan Ingredient Company of the Year
- 2011 AGP NPD program with CSIRO



OVERVIEW OF NU-MEGA PRODUCTS



Maximize the use of proprietary bioactive delivery technology



SUMMARY OF FINANCIAL PERFORMANCE

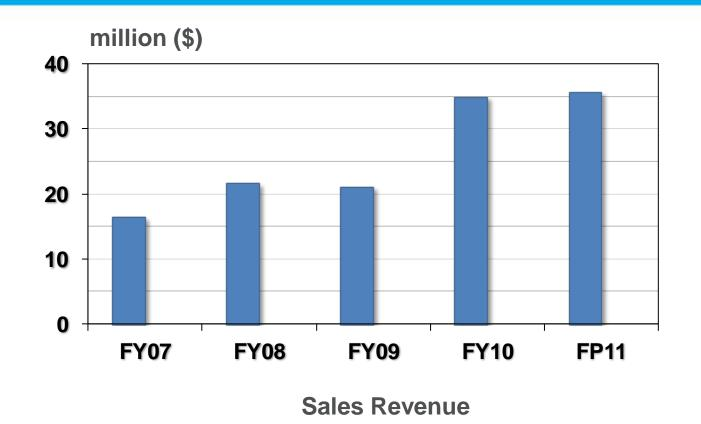


	FP2011 (13 months)	FY2010	FY2009	FY2008	FY2007
Shares on issue	165.2 m	165.2 m	165.2 m	165.2 m	165.2 m
Total contributed equity	\$32.9 m	\$32.9 m	\$28.3 m	\$27.0 m	\$23.7 m
Cash total	\$7.4 m	\$12.2 m	\$9.2 m	\$10.8 m	\$11.0 m
Sales Revenue	\$35.6 m	\$34.9 m	\$21.1 m	\$21.6 m	\$16.5 m
Total Revenue	\$36.0 m	\$35.9 m	\$22.9 m	\$22.9 m	\$17.7 m
Profit before tax	\$6.1 m	\$1.6 m	\$4.5 m	\$3.0 m	\$1.3 m
Profit after tax	\$4.60 m	(\$0.97) m	\$3.1 m	\$4.1 m	\$0.6 m
EPS (cents)	2.70 cents	(0.59) cents	1.87 cents	2.5 cents	0.38 cents
Dividend	1.50 cents/share	1.25 cents/share	1.00 cent/share	1.00 cent/share	

HISTORICAL SALES REVENUE GROWTH



CAGR (over 4 years) = 21% p.a.



FP11 represents 13 months

CONTINUED FOCUS ON GROWTH MARKETS & VALUE ADDED PRODUCTS



- Nu-Mega activities in the infant formula area has resulted in increases in sales during FP2011 of;
 - Americas +32%
 - Europe +65%
- In FY2012 sales increasing, particularly in Asia & Oceania
- Currently in negotiations with alternative distributors for the development of the functional food opportunities in the Americas and Europe

FP2011 Geographic

Australia/New Zealand	16%
Asia	73%
Europe	7%
Americas	4%

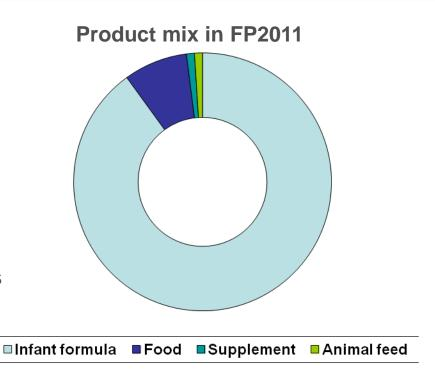
FP2011 Products

Oil	6%
Encapsulated Powders	93%
Soy	1%

MULTIPLE GROWTH DRIVERS & DELIVERY



- Maintaining a position at the forefront of technical development for bioactive delivery and encapsulation technology
 - 4 patent applications filed in FP2011
- Working with our customers to develop & provide market relevant proprietary products in a timely manner
 - Multi-year supply agreements with major infant formula companies in FY2012
- Focus on growing and emerging markets
 - China sales +60% increase in sales revenue in FP2011
- Identifying value added applications
 - Infant formula (CAGR +12%)*




^{*} Frost & Sullivan Report , 2011

COMPETITIVE STRENGTHS — A CULTURE OF COMMERCIAL INNOVATION

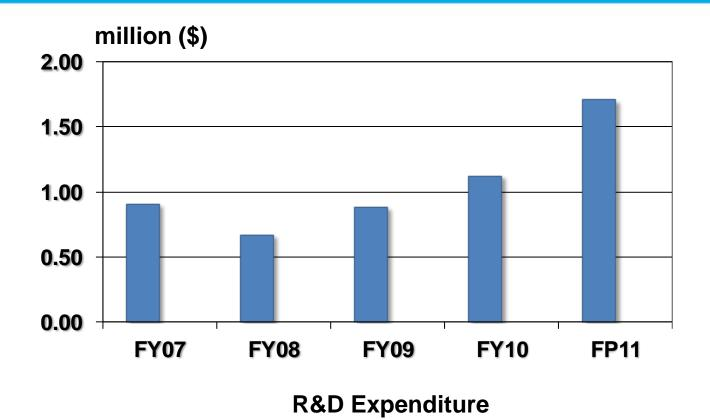


- Clover's core strengths;
 - Growing share in value added markets
 - Proprietary & patented technology
 - Commercial focus with high returns on R&D
 - High quality products & excellent reputation with clients
 - Dedicated and skilled staff
- Long term commercial relationships
- Expanding product portfolio supported by sound science
- Targeted external research program
- Long product life cycle supported by rigorous customer evaluation
- Excellent customer & applications support
- Specialised distribution network
- Low capital model



HISTORICAL RESEARCH & DEVELOPMENT EXPENDITURE





FP11 represents 13 months

INNOVATION LEADS TO NEW PRODUCTS & REVENUES

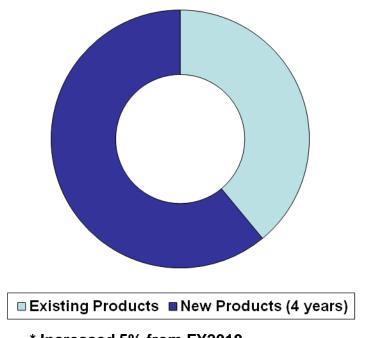


	Company	_				
	rights	<u>Form</u>	<u>Bioactive</u>	<u>Application</u>		
TECH 1	(OWNED)	ENCAPSULATION	Omega 3 lipids	Infant formula		
# Carbohydrate based encapsulation system for foods.						
TECH 2	(LICENSED)	ENCAPSULATION	Omega 3 &/or 6 lipids	Infant formula / Functional foods		
# Carbohydrate & protein encapsulation system with enhanced stability.						
TECH 3	(LICENSED)	ENCAPSULATION	Omega 3 &/or 6 lipids	Infant formula / Functional foods / Medical foods		
# Carbohydrate & protein system for targeted Gastrointestinal delivery.						
TECH 4	(OWNED)	ENCAPSULATION	Single or multiple bioactives	Infant formula / Medical foods		
# Specialist encapsulations system for infant formula manufacture.						
TECH 5	(OWNED/ LICENSED)	EMULSION	Omega 3 lipids	Infant formula / Functional foods / Medical foods / Pharmaceutical		
	# Specia	lised delivery system for infants.				
TECH 6	(OWNED/ LICENSED)	ENCAPSULATION	Single or multiple bioactives	Infant formula / Functional foods / Medical foods		

IMPACT IN FP2011 OF NEW PRODUCTS & THE DIVERSIFICATION OF BIOACTIVES

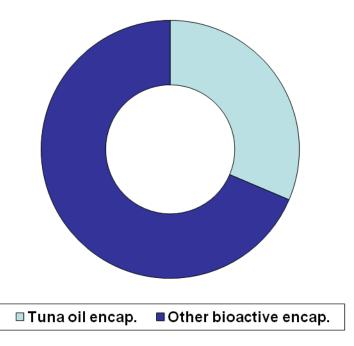


Sales Revenue from New Products Sales with Diversified Bioactives in FP2011



* Increased 5% from FY2010

in FP2011



^{*} Increased 14% from FY2010



THANK YOU

Questions?